# HODGKIN LYMPHOMA- 2019

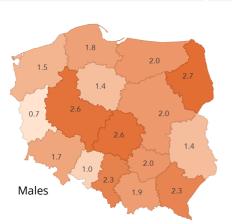


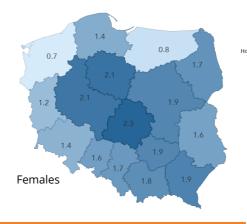
Incidence, males

Other, 40.5%

# Factsheet

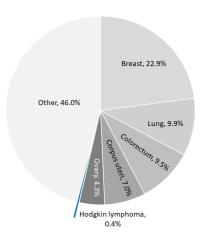
Morbidity				
	Males	Females	Both	
Number of cases in 2019	365	334	699	
Crude rate	2.0	1.7	1.8	
Standardized rate (ASE)	2.0	1,7	1.8	
Cumulative risk (to age 74)	1 of 69771	1 of 78121	-	
Percentage of all cancers	0.4%	0.4%	0.4%	
Predicted number of cases in 2024	305	328	633	
Predicted standardized rate (ASE) in 2024	1.6	1.7	1.7	



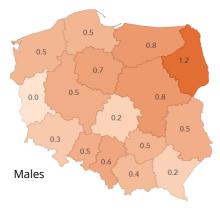


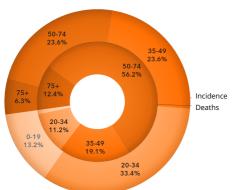
# Incidence, females

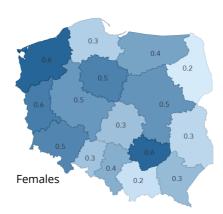
Lung, 16.1%

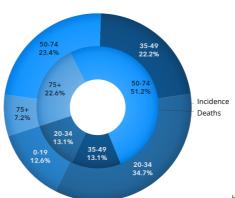


Mortality				
	Males	Females	Both	
Number of cases in 2019	89	84	173	
Crude rate	0.5	0.4	0.5	
Standardized rate (ASE)	0.5	0.4	0.5	
Cumulative risk (to age 74)	1 of 288752	1 of 309506	-	
Percentage of all cancers	0.2%	0.2%	0.2%	
Predicted number of cases in 2024	60	52	112	
Predicted standardized rate (ASE) in 2024	0.3	0.2	0.3	





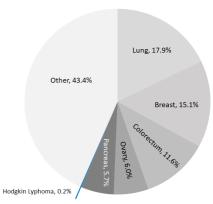




# Colorectum, 13.0% Hodgkin Lymphoma, 0.2%

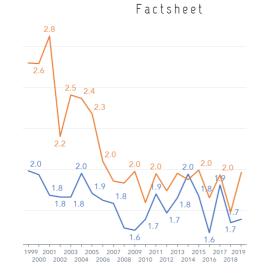
Deaths, males

Deaths, females



# HODGKIN LYMPHOMA- 2019

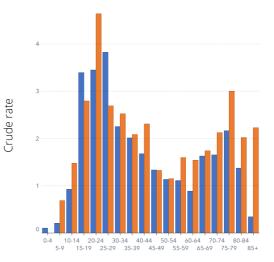




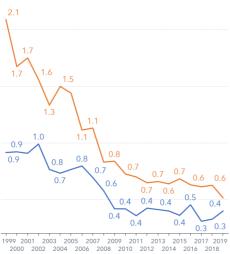
Standardized rate (ASE)

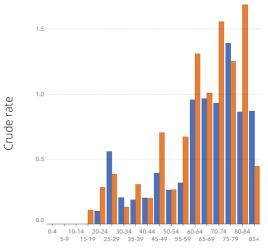
Standardized rate (ASE)

## Incidence by sex




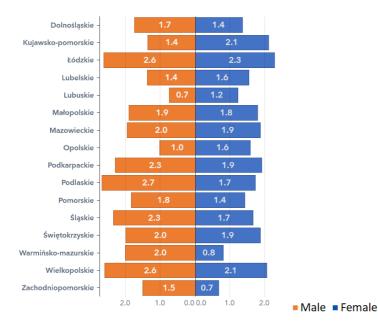
Incidence by sex

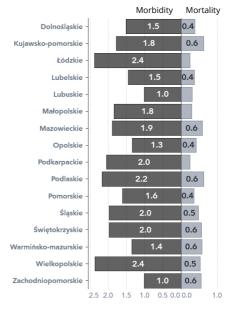




### Incidence by sex (standardized rate ASE)







### Hodgkin lymphoma risk factors:

- weakened immune system,
- immunodeficiencies (HIV infection, people undergoing immunosuppressive therapy after organ transplants),







